

TEST REPORT

Product Name: ROCK Pi 4

Trademark: N/A

ROCK Pi 4 MODEL B

Model Number: ROCK Pi 4 MODEL A, ROCK Pi 4 MODEL A+, ROCK Pi 4

MODEL B+

Prepared For: ROCKPI TRADING LIMITED

Address: Room 11, 27 / f, Ga wah international centre, 191 Java road,

north point, Hong Kong, China

Manufacturer: ROCKPI TRADING LIMITED

Address: Room 11, 27 / f, Ga wah international centre, 191 Java road,

north point, Hong Kong, China

Prepared By: Shenzhen BCTC Testing Co., Ltd.

BCTC Building & 1-2F, East of B Building, Pengzhou Industrial,

Address: Fuyuan 1st Road, Qiaotou Community, Fuyong Street,

Bao'an District, Shenzhen, China

Sample Received Date: Feb. 25, 2019

Sample tested Date: Feb. 25, 2019 to Mar. 11, 2019

Issue Date: Mar. 11, 2019

Report No.: BCTC-FY190200673-1E

Test Standards EN 62311:2008

Test Results PASS

Remark: This is RED Health test report.

Compiled by: Reviewed by:

Sin Mei Erol (au)

Bin Mei Eric Yang

Approved by:

hop/Manage

The test report is effective only with both signature and specialized stamp. This result(s) shown in this report refer only to the sample(s) tested. Without written approval of Shenzhen BCTC Testing Co., Ltd, this report can't be reproduced except in full. The tested sample(s) and the sample information are provided by the client.

EMC Report Tel: 400-788-9558 Web: Http://www.bctc-lab.com.cn Page 1 of 8



TABLE OF CONTENT

Test I	Report Declaration	Page
1.	VERSION	3
2.	PRODUCT INFORMATION AND TEST SETUP	4
2.1	Product Information	4
3.	HEALTH REQUIREMENTS	5
3.1	Limits	5
3.2	Exposure Evaluation	6
4.	EUT PHOTOGRAPHS	7

(Note: N/A means not applicable)

EMC Report

Tel: 400-788-9558

Web: Http//www.bctc-lab.com.cn



1. VERSION

Report No.	Issue Date	Description	Approved		
BCTC-FY190200673-1E	Mar. 11, 2019	Original	Valid		
)(-/(_/			

EMC Report Tel: 400-788-9558 Web: Http://www.bctc-lab.com.cn Page 3 of 8



2. PRODUCT INFORMATION AND TEST SETUP

2.1 Product Information

ROCK Pi 4 MODEL B

Model(s):

ROCK Pi 4 MODEL A, ROCK Pi 4 MODEL A+, ROCK Pi 4 MODEL B+

Model Description: The product is different for model number and outlook color

Wi-Fi Specification: IEEE 802.11a/b/g/n/ac
Bluetooth Version: Bluetooth v4.0 with BLE

Hardware Version: N/A

Software Version: N/A

Operation Frequency: WiFi: IEEE 802.11b/g/n HT20: 2412-2472MHz

IEEE 802.11a/n/ac HT20/HT40/HT80 5180-5240MHz

Report No.: BCTC-FY190200673-1E

Bluetooth: 2402-2480MHz

Max. RF output power: WiFi (2.4G): 9.04dBm

WiFi (5.2G): 8.53dBm

Bluetooth: 6.97dBm

Type of Modulation: WiFi: DSSS, OFDM

Bluetooth: GFSK, Pi/4 DQPSK, 8DPSK

Antenna installation: WiFi/Bluetooth: External antenna with RP-SMA connector

Antenna Gain: WiFi : 1dBi

Bluetooth: 1dBi

Ratings: DC5V From Adaptor

EMC Report Tel: 400-788-9558 Web: Http://www.bctc-lab.com.cn Page 4 of 8



3. HEALTH REQUIREMENTS

3.1 Limits

According to Council Recommendation: the criteria listed in the following table shall be used to evaluate the environment impact of human exposure to radio frequency (RF) radiation.

Reference levels for electric, magnetic and electromagnetic fields (0Hz to 300GHz, unperturbed RMS values)

Frequency range	E-field strength (V/m)	H-field strength (A/m)	B-field (μT)	Equivalent plane wave power density Seq (W/m2)
0-1 Hz	-	3.2×10 ⁴	4×10 ⁴	-
1-8 Hz	10000	3.2×10 ⁴ /f ²	4×10 ⁴ /f ²	-
8-25 Hz	10000	4000/f	5000/f	-
0.025-0.8 kHz	250/f	4/f	5/f	-
0.8-3 kHz	250/f	5	6.25	-
3-150 kHz	87	5	6.25	-
0.15-1 MHz	87	0.73/f	0.92/f	-
1-10 MHz	87/f ^{1/2}	0.73/f	0.92/f	-
10-400 MHz	28	0.073	0.095	2
400-2000 MHz	1.375 f ^{1/2}	0.0037 f ^{1/2}	0.0046 f ^{1/2}	f/200
2-300 GHz	61	0.16	0.2	10

Note:

- 1. f as indicated in the frequency range column.
- 2. For frequencies between 100 kHz and 10 GHz, Seq, E², H² and B² are to be averaged over any six-minute period.
- 3. For frequencies exceeding 10 GHz, Seq, E², H² and B² are to be averaged over any 68 / f^{1.05} minute period (f in GHz).

EMC Report Tel: 400-788-9558 Web: Http://www.bctc-lab.com.cn Page 5 of 8



3.2 Exposure Evaluation

From Council Recommendation 1999/519/EC table 2, the maximum power density is 10 W/m2.

Power density (S) is calculated by the following formula:

S =PG* Duty factor / $4\pi R^2$

P = Peak Power Input to antenna (Watts)

G =Antenna Gain (numeric)

R = distance to the center of radiation of antenna (in meter) = 0.20 m

Note:

- 1) P (Watts)=(10 ^ (dBm /10))/1000
- 2) G (Antenna gain in numeric) = 10[^] (Antenna gain in dBi /10)
- 3) Duty factor=1.0
- 4) π =3.142

Mode	Antenna Gain (dBi)	Antenna Gain (numeric)	Max. Output Power (dBm)	Max. Output Power (W)	Duty factor	Calculate d RF Exposure (W/m²)	Limit (W/m²)
2.4G EDR	1	1.259	6.97	0.0050	1	0.0125	10
2.4G BLE	1	1.259	5.99	0.0040	1	0.0099	10
2.4G WIFI	1	1.259	9.04	0.0080	4	0.0201	10
5.2G WIFI	1	1.259	8.53	0.0071	1	0.0179	10

EMC Report Tel: 400-788-9558 Web: Http://www.bctc-lab.com.cn Page 6 of 8


8C/C

80.




4. EUT PHOTOGRAPHS

EUT Photo 1




EUT Photo 2




8070 80.



EUT Photo 3



EUT Photo 4



********* END OF REPORT *******

80

10/2 80/7